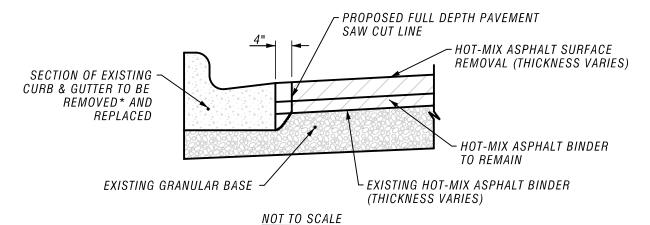
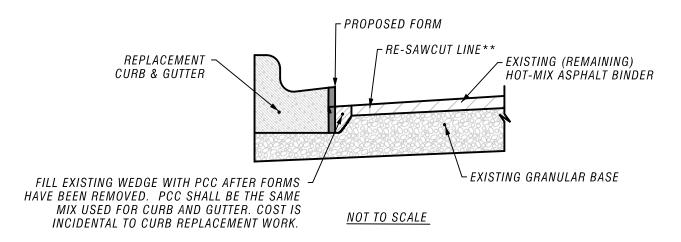
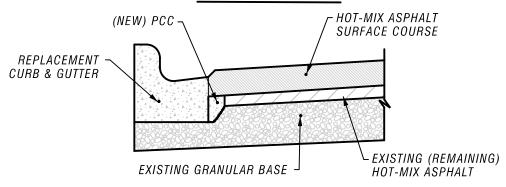
## **EXISTING CONDITIONS**



## **INTERMEDIATE CONDITIONS**



## FINAL CONDITIONS



\* CURB & GUTTER SHALL BE SAWCUT (FULL DEPTH) PRIOR TO CURB & GUTTER SECTION.

NOT TO SCALE

\*\* RE-SAWCUT ANY DAMAGED PAVEMENT EDGE TO PROVIDE A CLEAN STRAIGHT EDGE FOR PCC.

REVISED 12-16-24



CURB & GUTTER REMOVAL AND REPLACEMENT DETAIL

